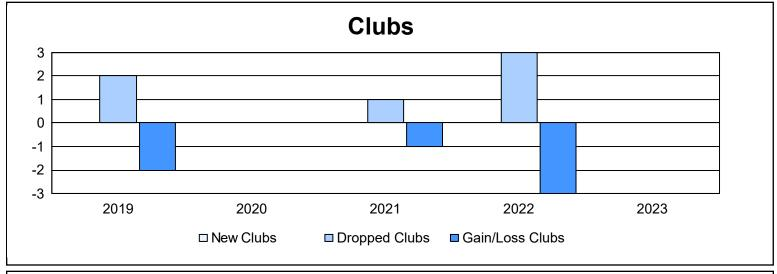
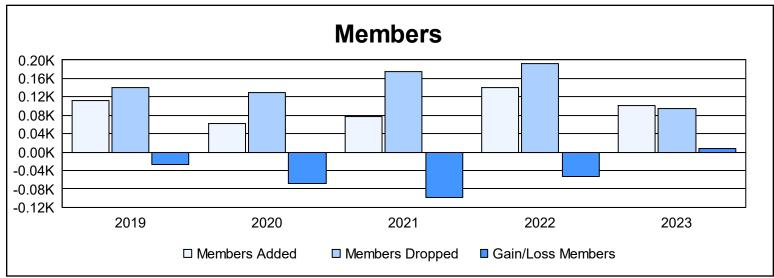
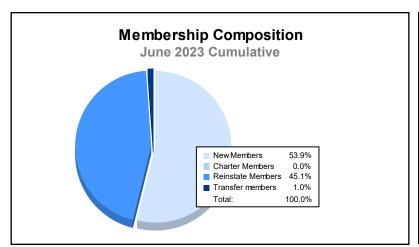
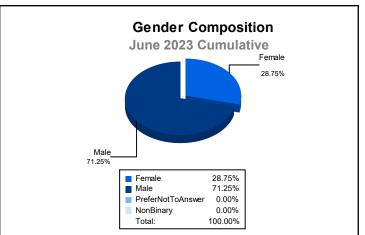
District 25 B As of June 2023 Cumulative

Year	New Clubs	Dropped Clubs	Gain/ Loss Clubs	New Members	Charter Members	Reinstate Members	Transfer Members	Total Member Added	Total Members Dropped	Gain/ Loss Members
2018-2019	0	2	-2	102	2	4	5	113	141	-28
2019-2020	0	0	0	46	0	9	6	61	130	-69
2020-2021	0	1	-1	53	0	7	17	77	176	-99
2021-2022	0	3	-3	78	1	60	2	141	193	-52
2022-2023	0	0	0	55	0	46	1	102	95	7
Average	0	1	-1	67	1	25	6	99	147	-48









MBR0065 Page 2 of 2 5/10/2024 0:26:49PM